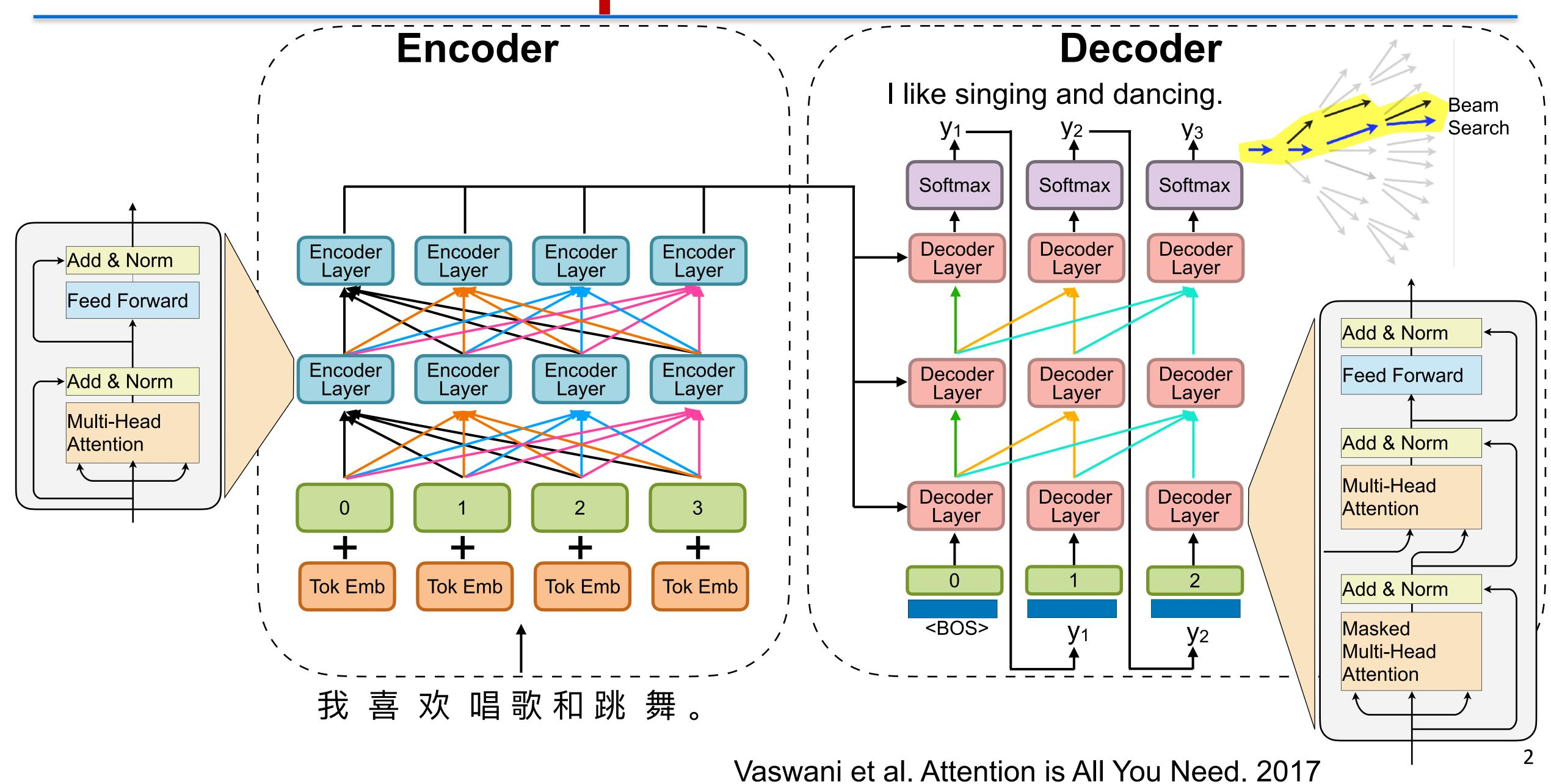
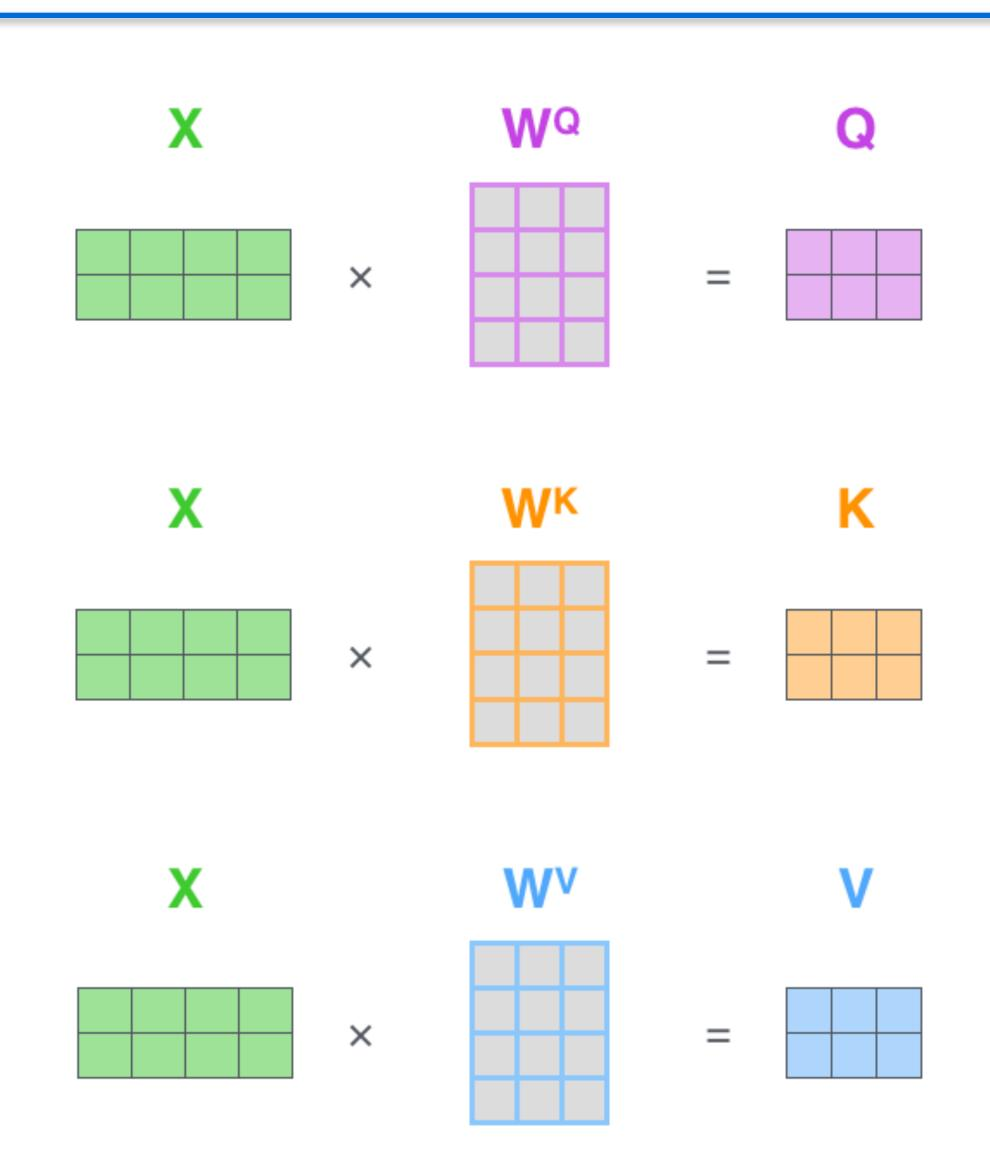
# 291K Deep Learning for Machine Translation Pre-training

Lei Li
UCSB
10/20/2021

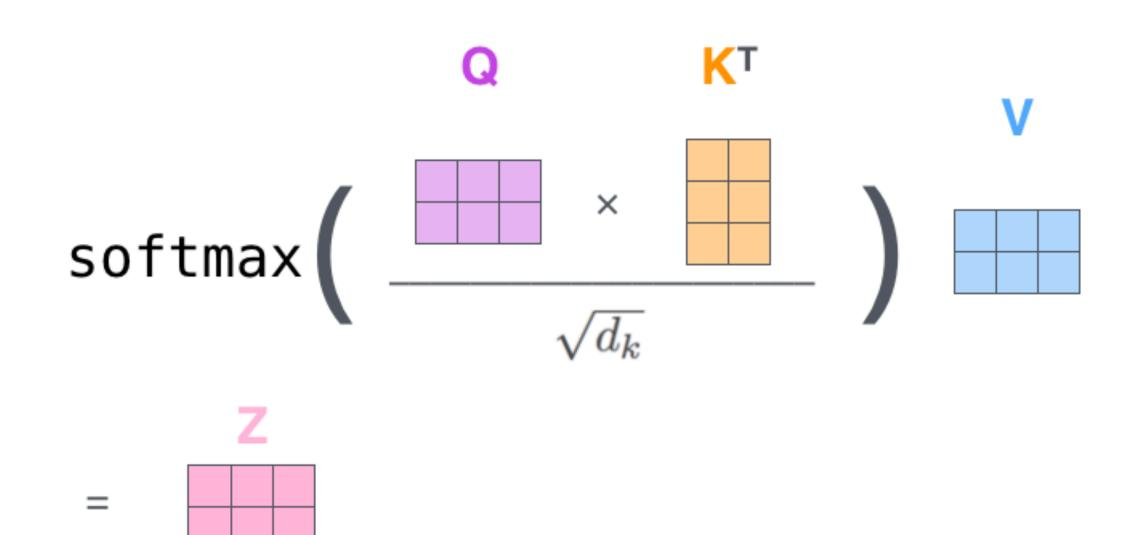
#### Recap: Transformer



#### Multi-head Attention



#### sent len x sent len



sent len x dim

#### Outline

- ELMo
- BERT
  - RoBERTa
  - Albert
- GPT
- Learned Metric using BERT

#### Pre-training in NLP

- Training on a large-scale general domain data before training on a particular task
  - usually raw (unlabelled) and easily available corpus
  - self-supervised: using self-contracted signals.
  - there are also cases with supervised pre-training.
- Two stages:
  - Pre-train
  - Fine-tune

## Pre-training Word Embeddings

 Word embeddings are the basis of deep learning for NLP

• Word embeddings (word2vec, GloVe) are often *pre-trained* on text corpus from co-occurrence statistics



#### Contextual Representations

 Problem: Word embeddings are applied in a context free manner

open a bank account

on the river bank

 Solution: Train contextual representations on text corpus

$$[0.9, -0.2, 1.6, \ldots]$$

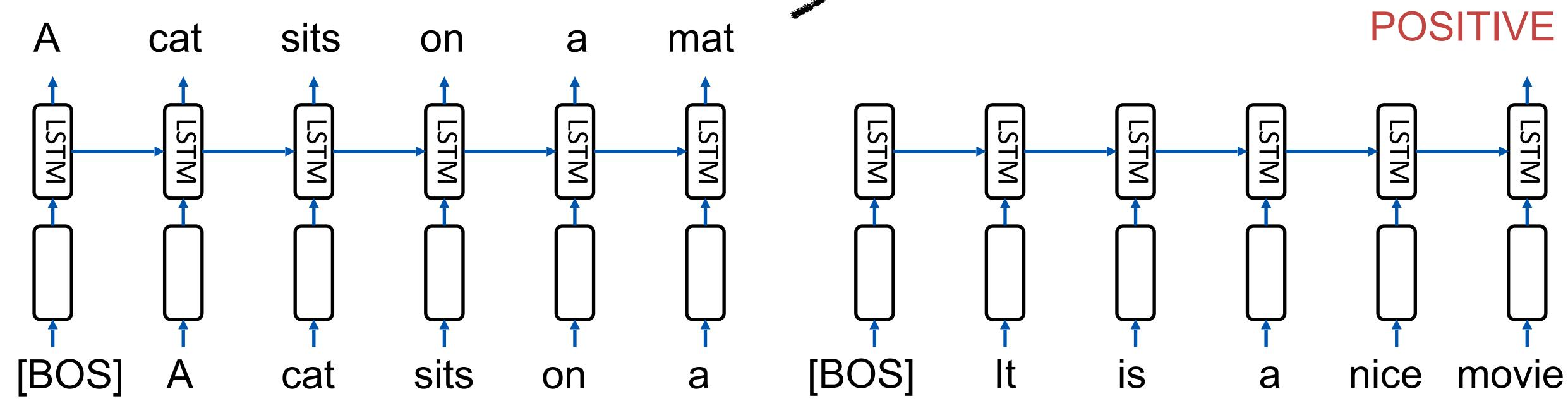
open a bank account on the river bank

#### Pre-train and Fine-tune on LSTM

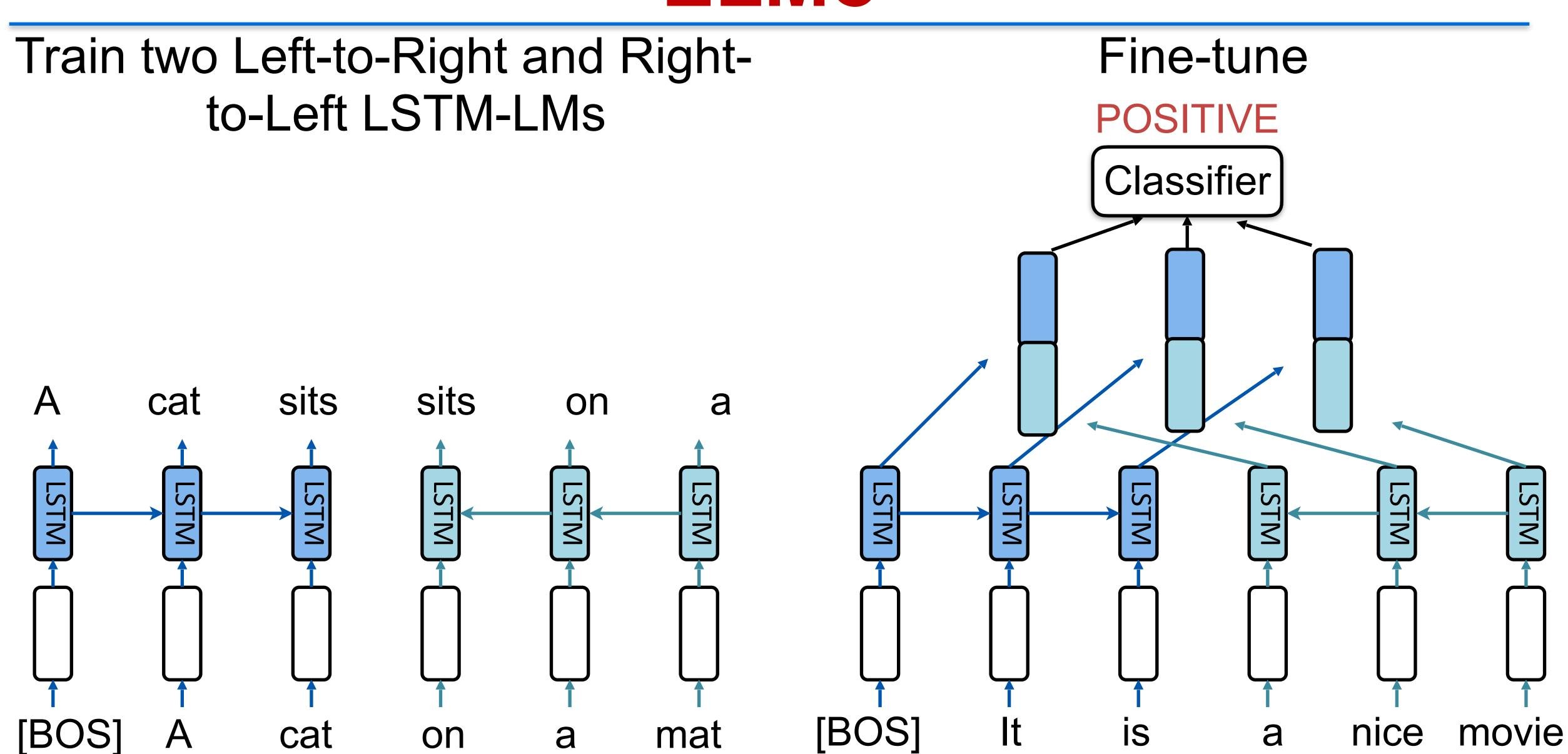
- Sentiment analysis
  - movie review ==> positive, neutral, negative

Train LSTM Language Model

Fine-tune on Downstream Classification Task







## 

#### BERT

- Al2 released ELMo in spring 2018, GPT was released in summer 2018, BERT came out October 2018
- Major changes compared to ELMo:
  - Transformers instead of LSTMs (transformers in GPT as well)
  - Truly bidirectional context => Masked LM objective instead of standard LM

#### From Unidirectional to Bidirectional Context

- ELMo is a unidirectional model (as is GPT): we can concatenate two unidirectional models, but is this the right thing to do?
- ELMo reprs look at each direction in isolation; BERT looks at them jointly

"performer" ELMo

ELMo
"ballet dancer"

A stunning ballet dancer, Copeland is one of the best performers to see

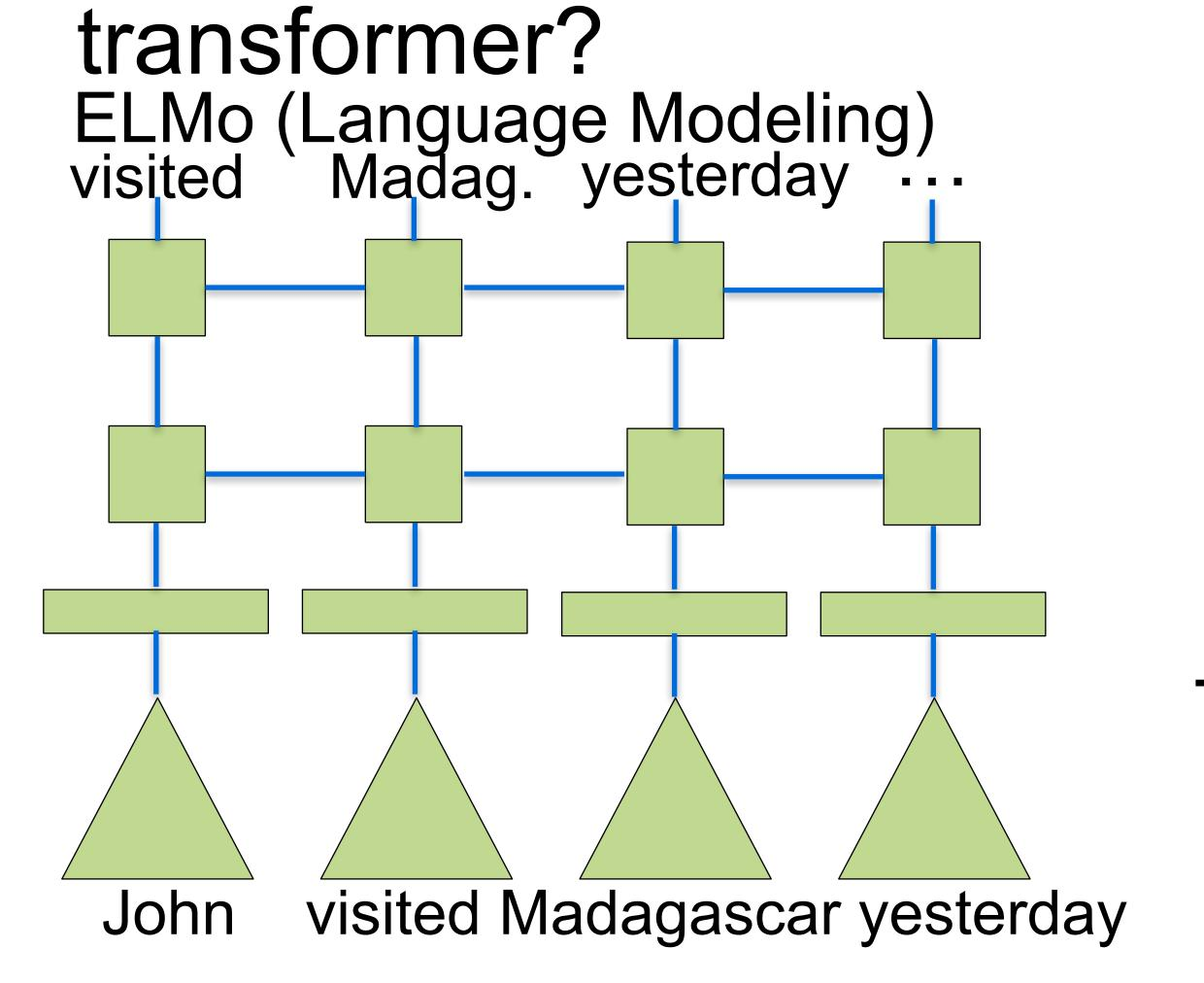
BERT

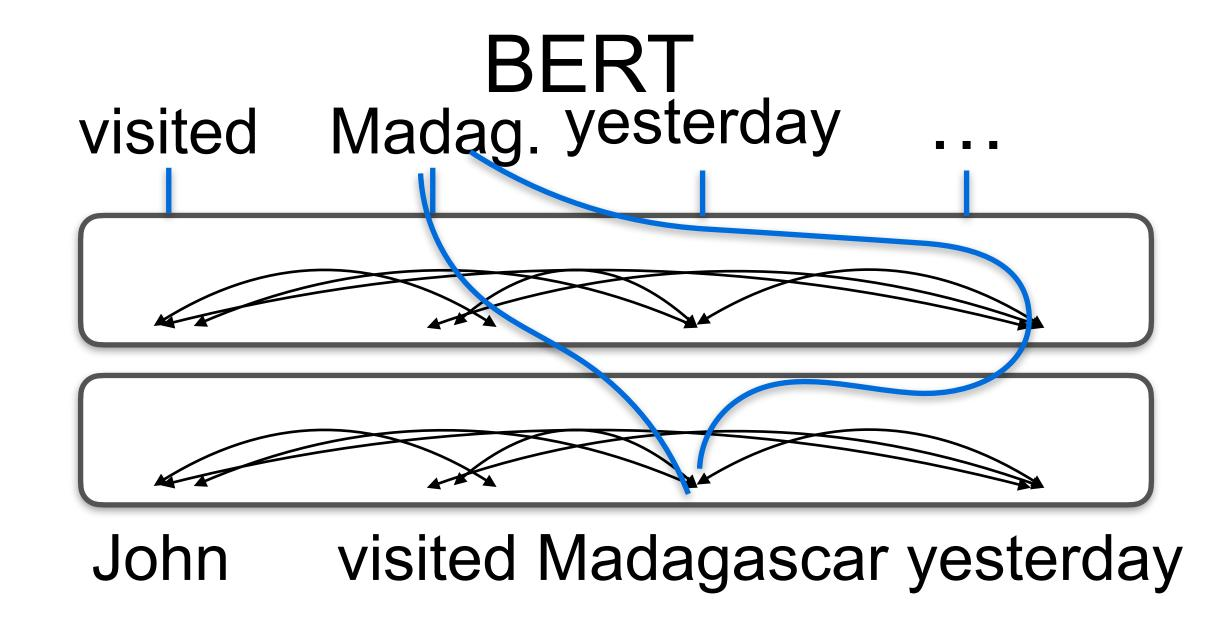
"ballet dancer/performer"

12

#### **Bidirectional Context**

 How to learn a "deeply bidirectional" model? What happens if we just replace an LSTM with a

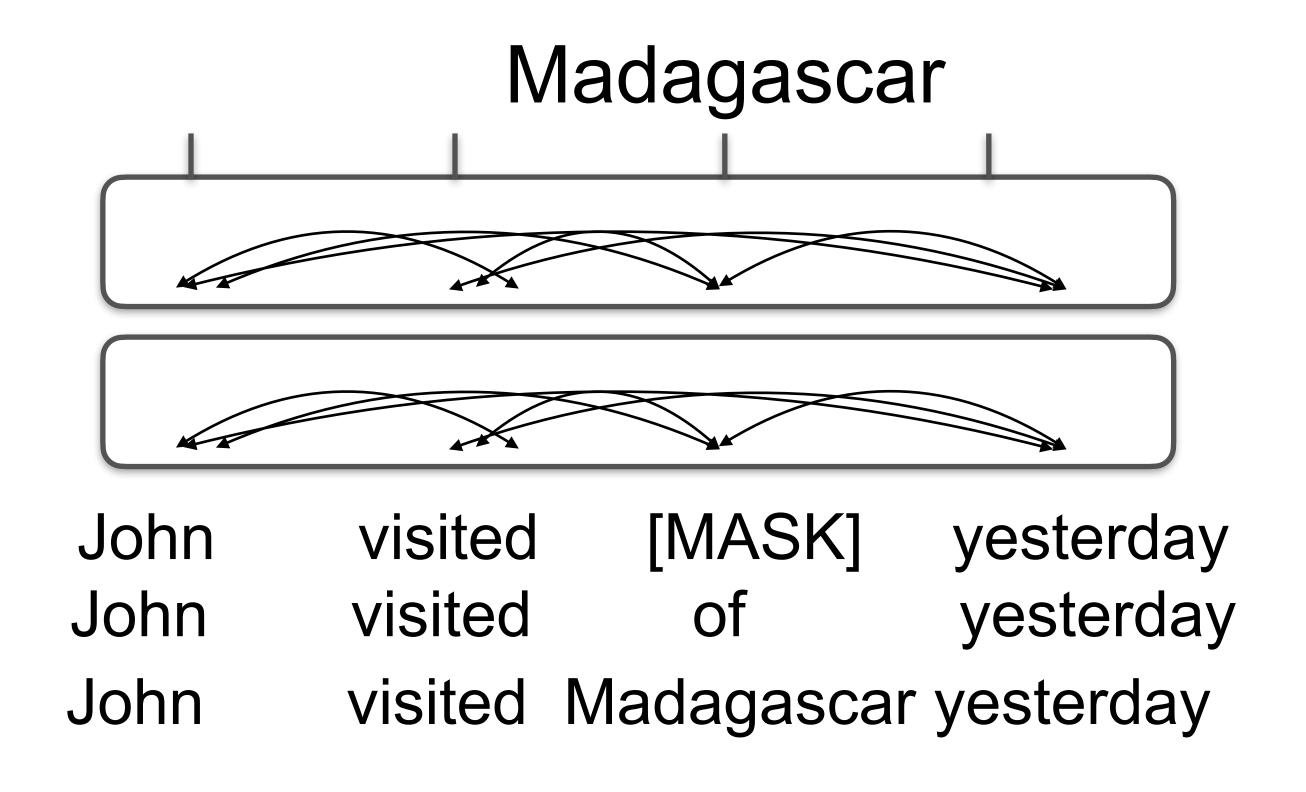




Transformer LMs have to be "onesided" (only attend to previous tokens), not what we want

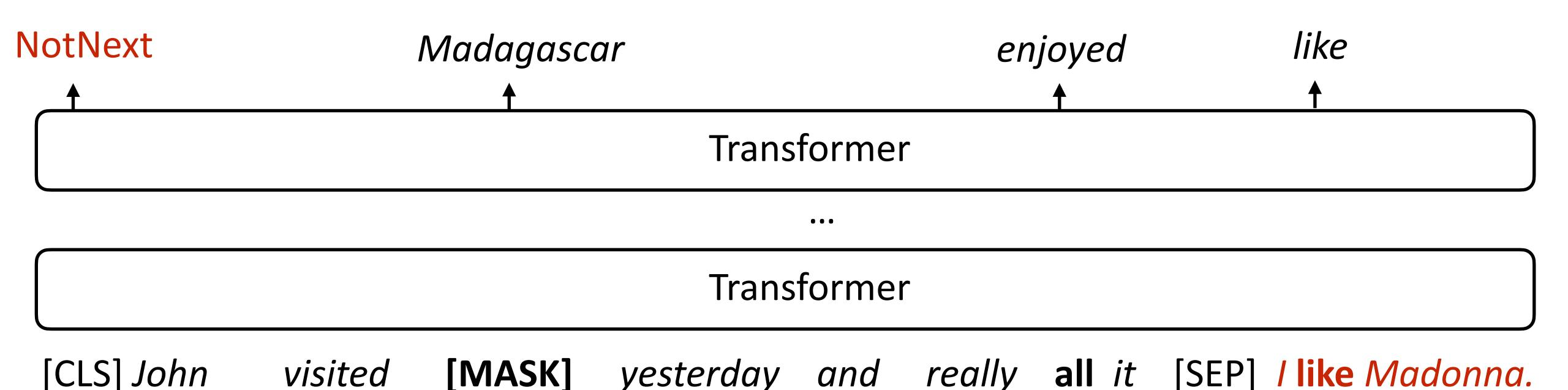
#### Masked Language Modeling

- How to prevent cheating? Next word prediction fundamentally doesn't work for bidirectional models, instead do masked language modeling
- BERT formula: take a chunk of text, predict 15% of the tokens
  - For 80% (of the 15%), replace the input token with [MASK]
  - For 10%, replace w/random
  - For 10%, keep same (why?)



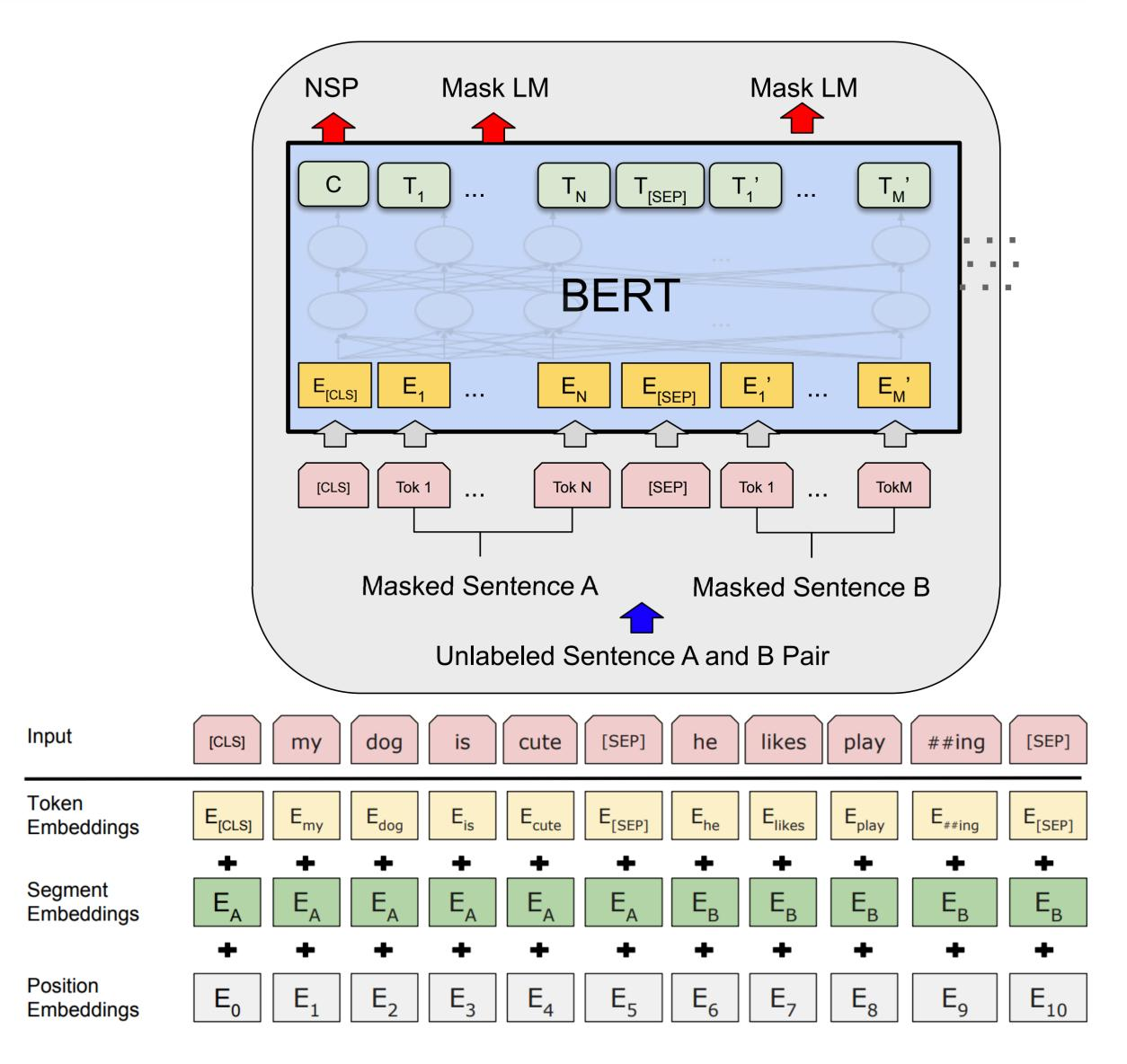
#### Next "Sentence" Prediction

- Input: [CLS] Text chunk 1 [SEP] Text chunk 2
- 50% of the time, take the true next chunk of text, 50% of the time take a random other chunk. Predict whether the next chunk is the "true" next
- BERT objective: masked LM (CE) + next sentence prediction

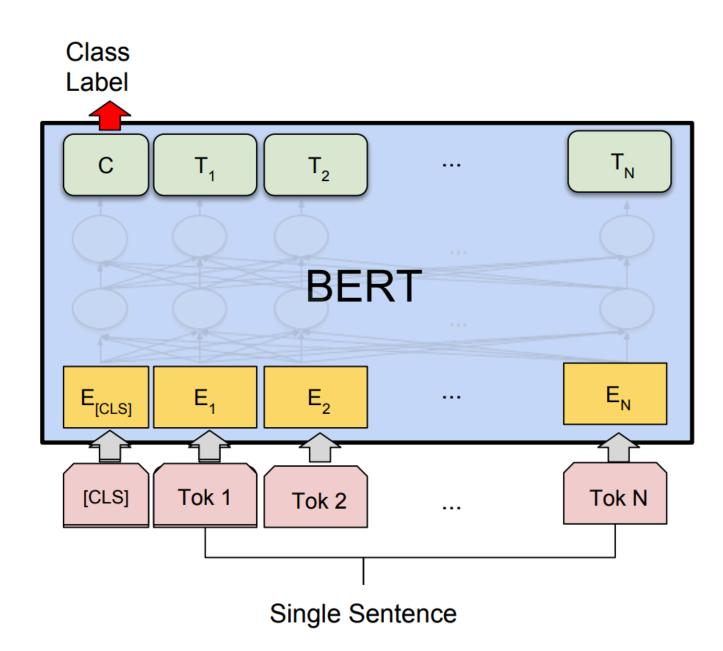


#### BERT Architecture

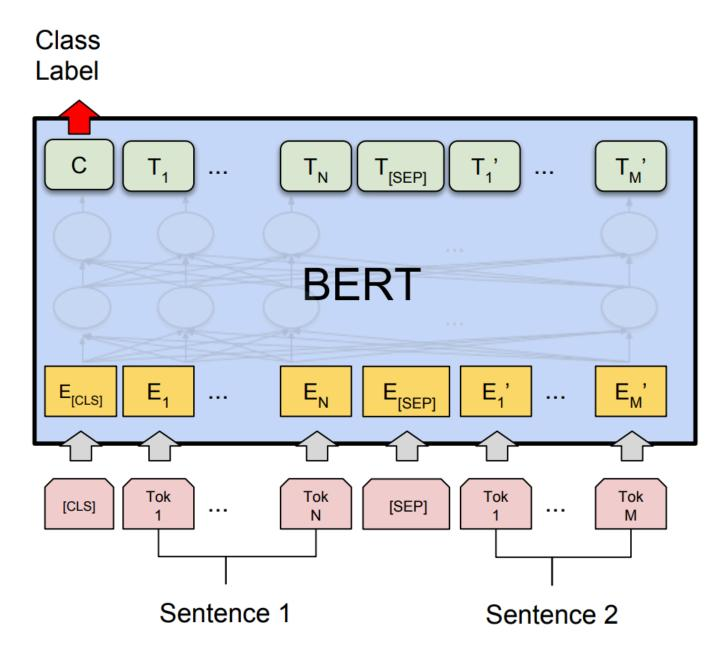
- BERT Base: 12 Transformer encoder layers, 768-dim, 12 heads. Total params = 110M
- BERT Large: 24 layers, 1024dim, 16 heads. Total params = 340M
- Vocabulary: 30k wordpiece
- Positional embeddings and segment embeddings
- Data: Wikipedia (2.5B words)
  - + BookCorpus (800M words)



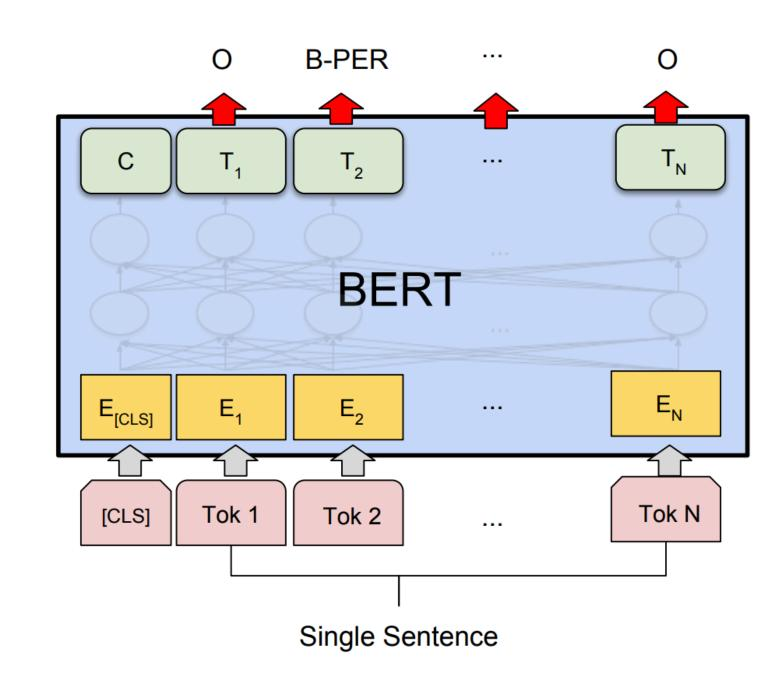
#### Unified model across NLP Tasks



(b) Single Sentence Classification Tasks: SST-2, CoLA



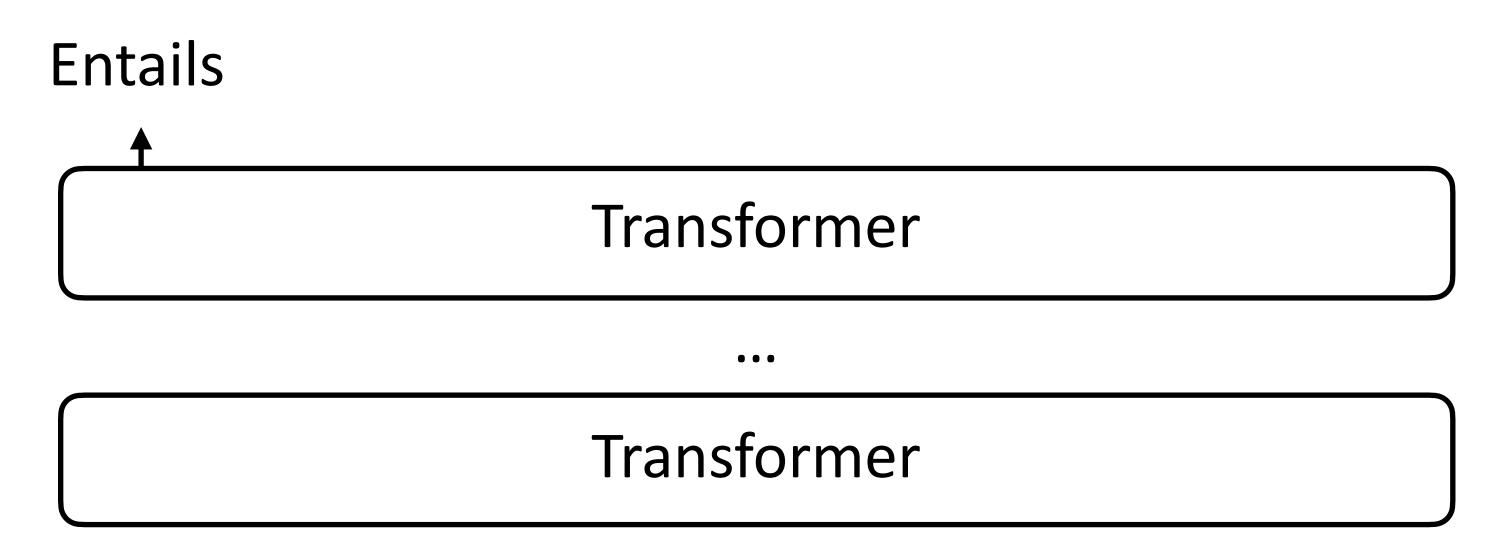
(a) Sentence Pair Classification Tasks: MNLI, QQP, QNLI, STS-B, MRPC, RTE, SWAG



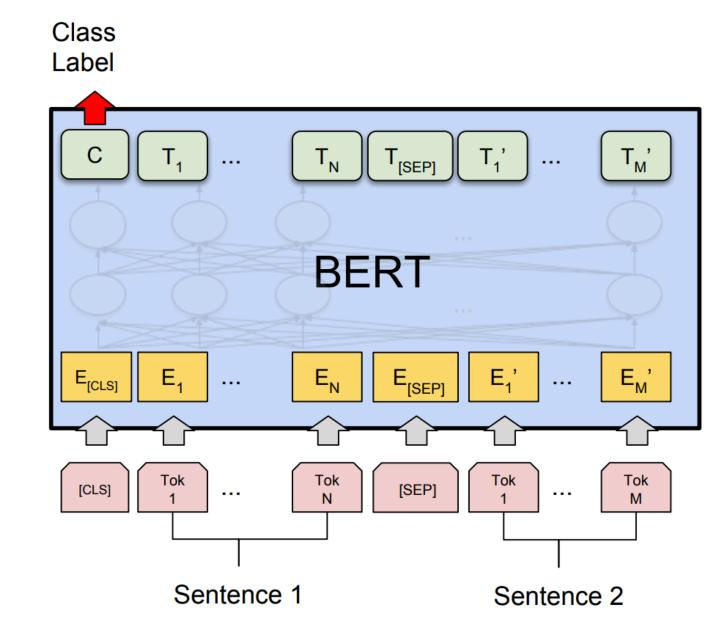
(d) Single Sentence Tagging Tasks: CoNLL-2003 NER

- CLS token is used to provide classification decisions
- Sentence pair tasks (entailment): feed both sentences into BERT
- BERT can also do tagging by predicting tags at each word piece

#### What can BERT do?



[CLS] A boy plays in the snow [SEP] A boy is outside



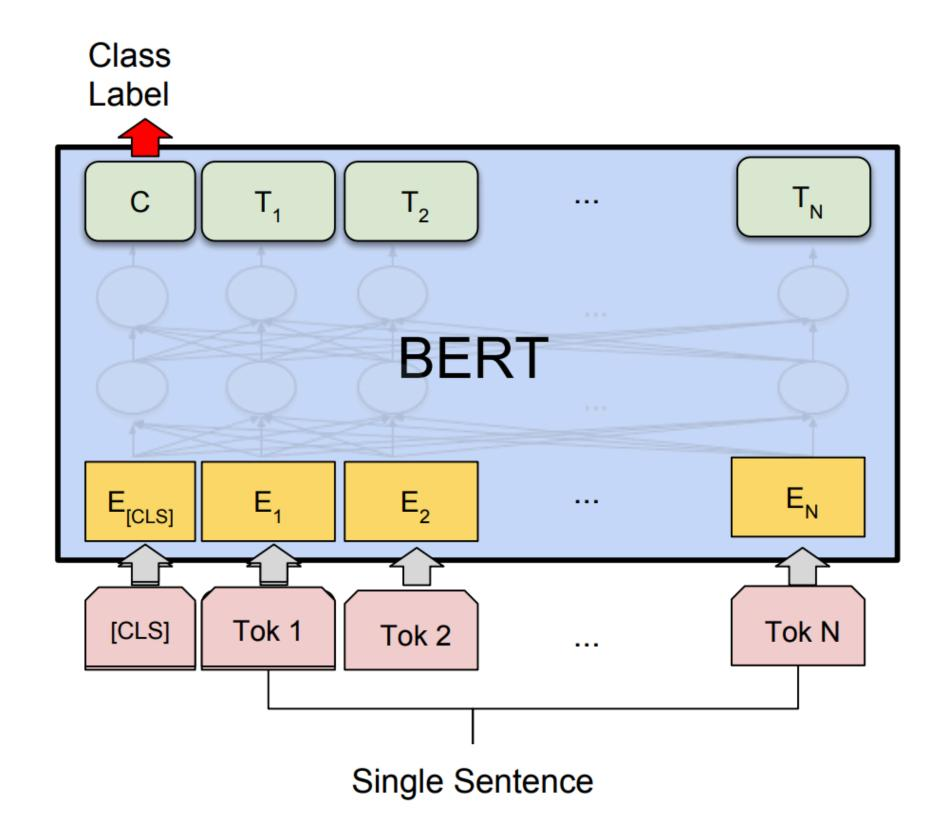
- (a) Sentence Pair Classification Tasks: MNLI, QQP, QNLI, STS-B, MRPC, RTE, SWAG
- How does BERT model this sentence pair stuff?
- Transformers can capture interactions between the two sentences, even though the NSP objective doesn't really cause this to happen

#### What can BERT NOT do?

- Does not give sentence probability
- BERT cannot generate text (at least not in an obvious way)
  - Not an autoregressive model, can do weird things like stick a [MASK] at the end of a string, fill in the mask, and repeat
- Masked language models are intended to be used primarily for "understanding/analysis" tasks (NLU)

#### Fine-tuning BERT

Fine-tune for 1-3 epochs, batch size 2-32, learning rate 2e-5 - 5e-5



(b) Single Sentence Classification Tasks: SST-2, CoLA

- Large changes to weights up here (particularly in last layer to route the right information to [CLS])
- Smaller changes to weights lower down in the transformer
- Small LR and short fine-tuning schedule mean weights don't change much
- More complex "triangular learning rate" schemes exist

## Fine-tuning BERT

Pretraining	Adaptation	NER CoNLL 2003	SA SST-2	Nat. lang	g. inference SICK-E	Semantic SICK-R	textual sin	milarity STS-B
Skip-thoughts		-	81.8	62.9	_	86.6	75.8	71.8
ELMo		91.7	91.8	79.6	86.3	86.1	76.0	75.9
		91.9	91.2	76.4	83.3	83.3	74.7	75.5
	$\Delta = 0$	0.2	-0.6	-3.2	-3.3	-2.8	-1.3	-0.4
BERT-base		92.2	93.0	84.6	84.8	86.4	78.1	82.9
		92.4	93.5	84.6	85.8	88.7	84.8	<b>87.1</b>
	$\Delta = 0$	0.2	0.5	0.0	1.0	2.3	6.7	4.2

BERT is typically better if the whole network is fine-tuned, unlike ELMo

#### Evaluation: GLUE

Corpus	Train	Test	Task	Metrics	Domain				
Single-Sentence Tasks									
CoLA	8.5k	1k	acceptability	Matthews corr.	misc.				
SST-2	67k	1.8k	sentiment	acc.	movie reviews				
	Similarity and Paraphrase Tasks								
MRPC	3.7k	1.7k	paraphrase	acc./F1	news				
STS-B	7k	1.4k	sentence similarity	Pearson/Spearman corr.	misc.				
QQP	364k	391k	paraphrase	acc./F1	social QA questions				
	Inference Tasks								
MNLI	393k	<b>20k</b>	NLI	matched acc./mismatched acc.	misc.				
QNLI	105k	5.4k	QA/NLI	acc.	Wikipedia				
RTE	2.5k	3k	NLI	acc.	news, Wikipedia				
WNLI	634	146	coreference/NLI	acc.	fiction books				

#### Results

System	MNLI-(m/mm)	QQP	QNLI	SST-2	CoLA	STS-B	MRPC	RTE	Average
	392k	363k	108k	67k	8.5k	5.7k	3.5k	2.5k	_
Pre-OpenAI SOTA	80.6/80.1	66.1	82.3	93.2	35.0	81.0	86.0	61.7	74.0
BiLSTM+ELMo+Attn	76.4/76.1	64.8	79.9	90.4	36.0	73.3	84.9	56.8	71.0
OpenAI GPT	82.1/81.4	70.3	88.1	91.3	45.4	80.0	82.3	56.0	75.2
BERT <sub>BASE</sub>	84.6/83.4	71.2	90.1	93.5	52.1	85.8	88.9	66.4	79.6
BERT <sub>LARGE</sub>	86.7/85.9	<b>72.1</b>	91.1	94.9	<b>60.5</b>	86.5	<b>89.3</b>	<b>70.1</b>	81.9

- Huge improvements over prior work (even compared to ELMo)
- Effective at "sentence pair" tasks: textual entailment (does sentence A imply sentence B), paraphrase detection

#### Improving BERT

 Dynamic masking: standard BERT uses the same MASK scheme for every epoch, RoBERTa recomputes them

```
epoch 2
```

epoch 1

```
... John visited Madagascar yesterday ...
```

Whole word masking: don't mask out parts of words

```
..._John __visited __Mada gas car yesterday...
```

#### RoBERTa

 "Robustly optimized BERT" incorporating some of these tricks

160GB of data instead of 16 GB

Model	data	bsz	steps	SQuAD (v1.1/2.0)	MNLI-m	SST-2
RoBERTa						
with BOOKS + WIKI	16 <b>G</b> B	8 <b>K</b>	100K	93.6/87.3	89.0	95.3
+ additional data (§3.2)	160GB	8K	100K	94.0/87.7	89.3	95.6
+ pretrain longer	160GB	8K	300K	94.4/88.7	90.0	96.1
+ pretrain even longer	160GB	8K	500K	94.6/89.4	90.2	96.4
$\mathbf{BERT}_{LARGE}$						
with BOOKS + WIKI	13GB	256	1 <b>M</b>	90.9/81.8	86.6	93.7

New training + more data = better performance

#### ALBERT

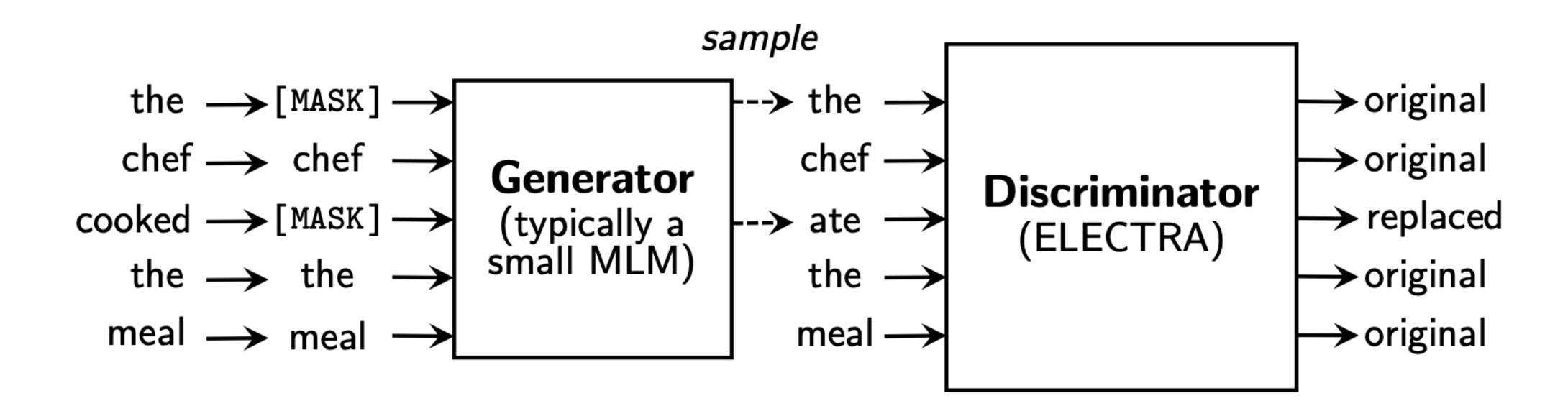
Factorized embedding matrix to save parameters, model context-independent words with fewer parameters
 Ordinarily |V| x H — |V| is 30k-90k, H is >1000

Factor into two matrices with a low-rank approximation

Now:  $|V| \times E$  and  $E \times H - E$  is 128 in their implementation

Additional cross-layer parameter sharing

#### ELECTRA



- No need to necessarily have a generative model (predicting words)
- This objective is more computationally efficient (trains faster) than the standard BERT objective

#### BERT/MLMs

- There are lots of ways to train these models!
- Key factors:
  - Big enough model
  - Big enough data
  - Well-designed "self-supervised" objective (something like language modeling). Needs to be a hard enough problem!

## Analysis/Visualization of BERT

#### BERTology

(1) How can we probe syntactic + semantic knowledge of BERT? What does BERT "know" in its representations?

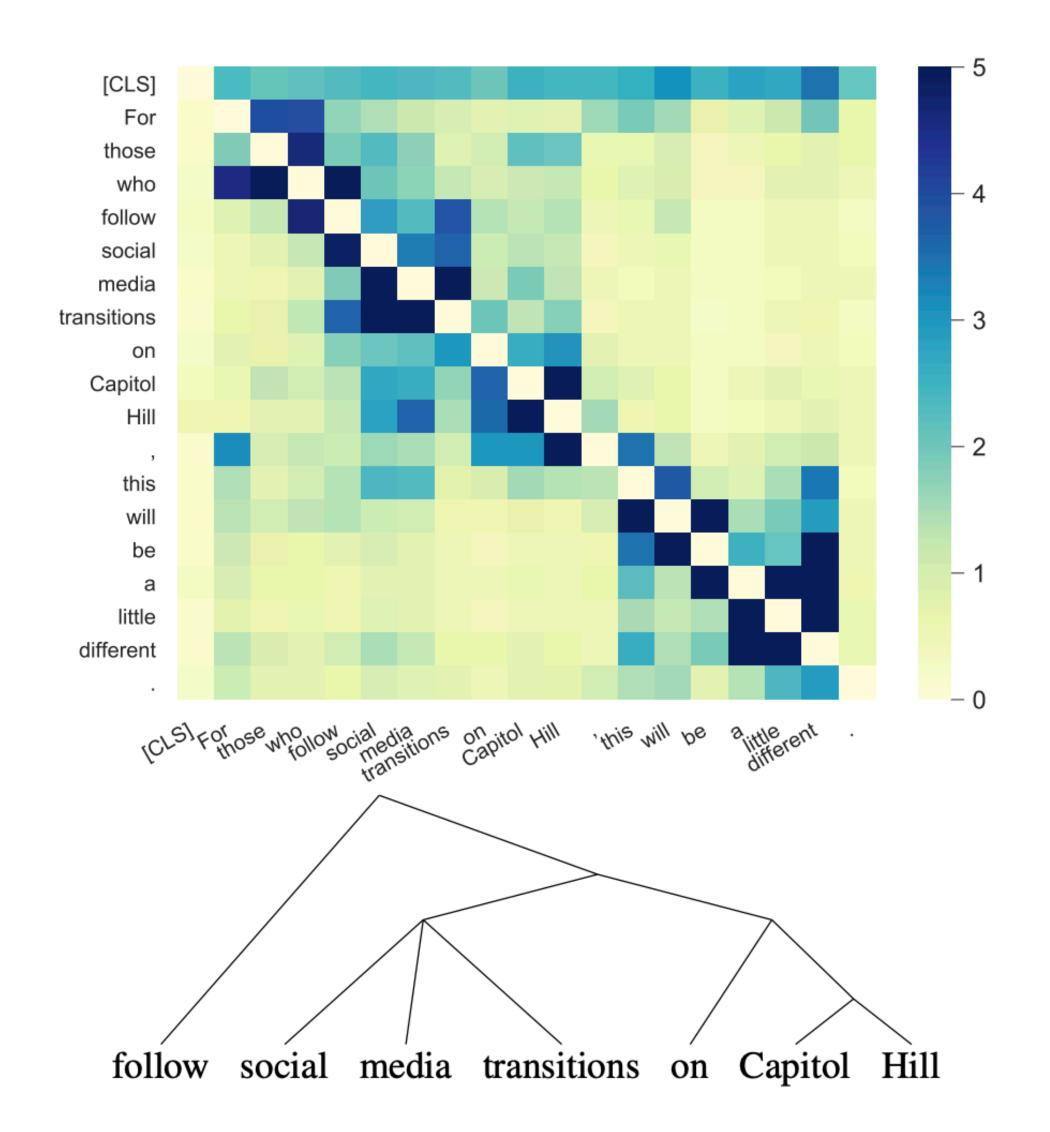
(2) What can we learn from looking at attention heads?

(3) What can we learn about training BERT (more efficiently, etc.)?

#### BERTology: Probing

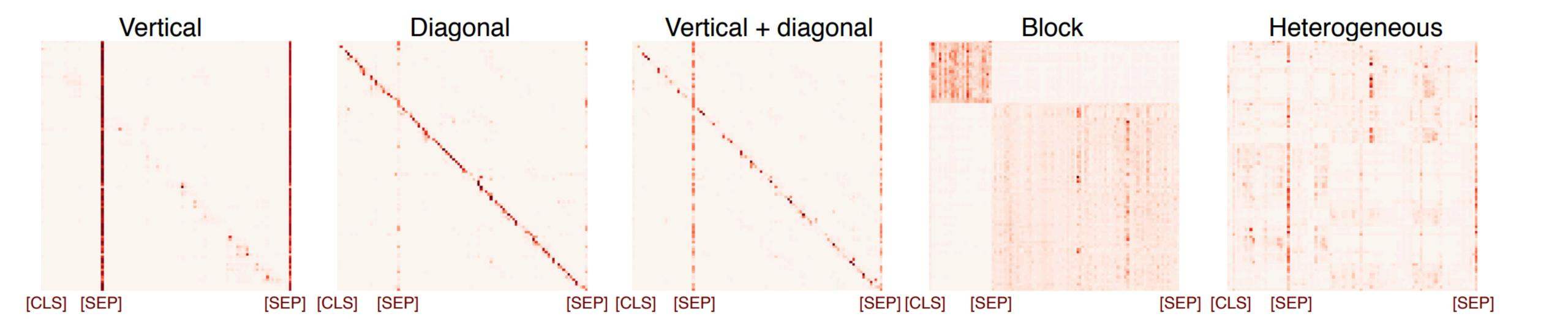
(1) In general: set up some "probing" task to try to determine syntactic features from BERT's hidden states

E.g.: Words with syntactic relations have a higher impact on one another during MLM prediction

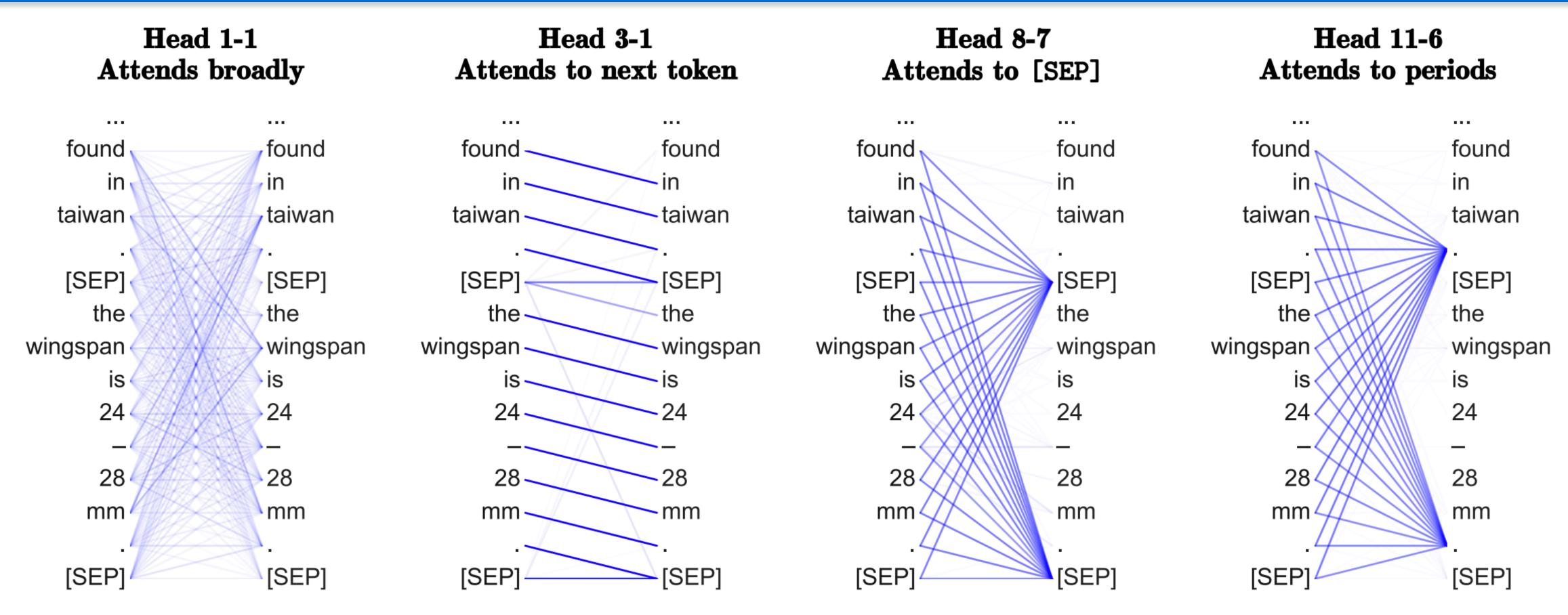


## BERTology

#### (2) What's going inside attention heads?



#### What does BERT learn?



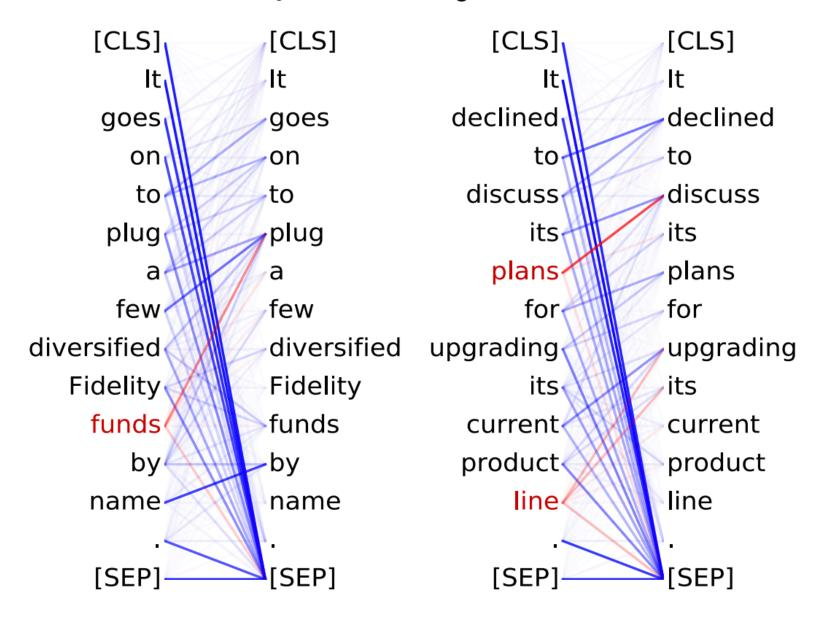
Heads on transformers learn interesting and diverse things: content heads (attend based on content), positional heads (based on position), etc.

Clark et al. (2019) 33

#### What does BERT learn?

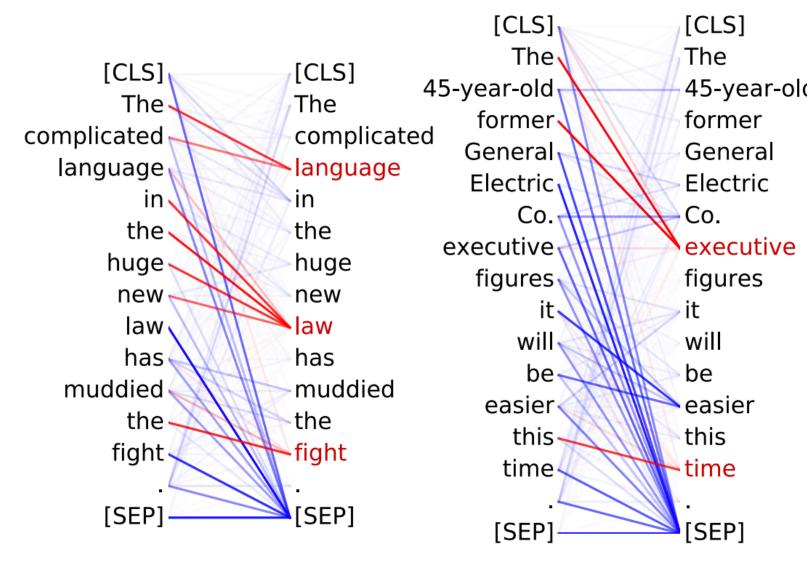


- **Direct objects** attend to their verbs
- 86.8% accuracy at the dobj relation



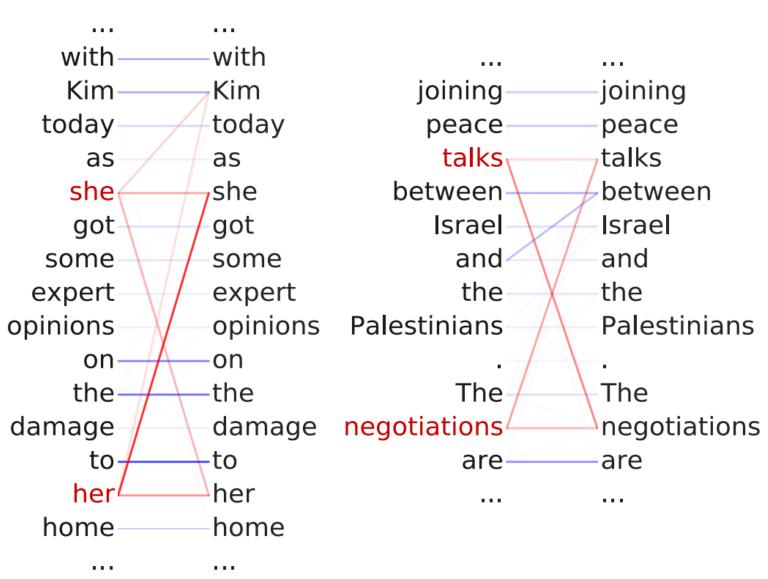
#### **Head 8-11**

- **Noun modifiers** (e.g., determiners) attend to their noun
- 94.3% accuracy at the det relation



#### **Head 5-4**

- Coreferent mentions attend to their antecedents
- 65.1% accuracy at linking the head of a coreferent mention to the head of an antecedent

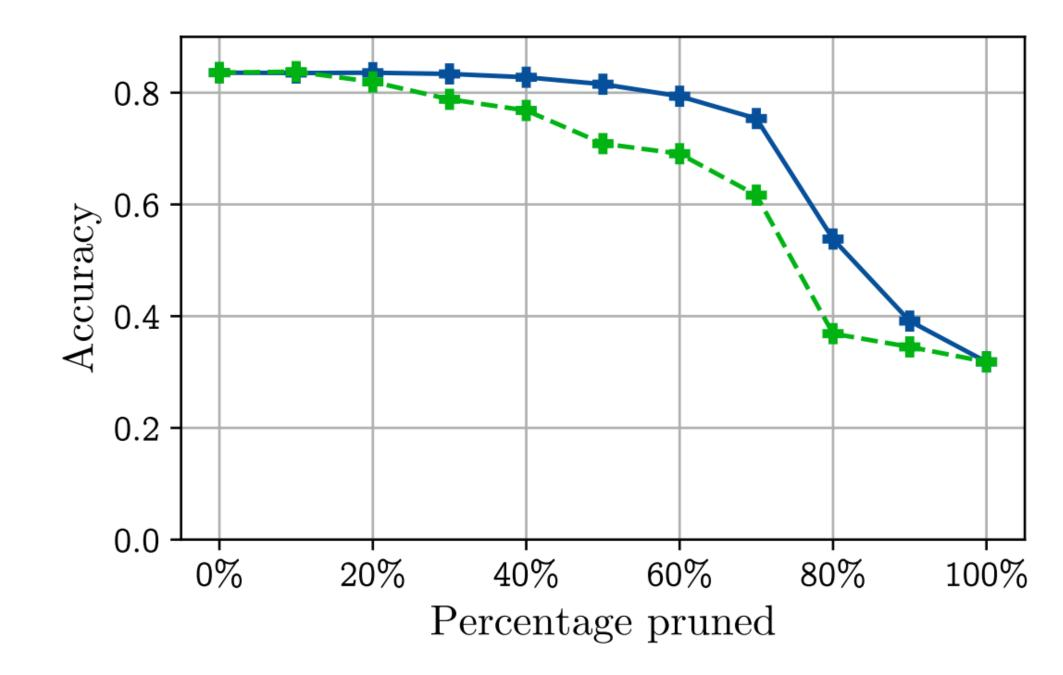


Still way worse than what supervised systems can do, but interesting that this is learned organically

#### Compressing BERT

 Remove 60+% of BERT's heads post-training with minimal drop in performance

 DistilBERT (Sanh et al., 2019): nearly as good with half the parameters of BERT (via knowledge distillation)



(b) Evolution of accuracy on the MultiNLI-matched validation set when heads are pruned from BERT according to  $I_h$  (solid blue) and accuracy difference (dashed green).

## GPT/GPT2

### OpenAl GPT/GPT2

- "ELMo with transformers" (works better than ELMo)
- Train a single unidirectional transformer LM on long contexts
- GPT2: trained on 40GB of text collected from upvoted links from reddit
- ► 1.5B parameters by far the largest of these models trained as of March 2019

Parameters	Layers	$d_{model}$		
117M	12	768		
345M	24	1024		
762M	36	1280		
1542M	48	1600		

Because it's a language model, we can generate from it

### OpenAl GPT2

### SYSTEM PROMPT (HUMAN-WRITTEN)

Miley Cyrus was caught shoplifting from Abercrombie and Fitch on Hollywood Boulevard today.

#### MODEL COMPLETION (MACHINE-WRITTEN, SECOND TRY)

The 19-year-old singer was caught on camera being escorted out of the store by security guards.

The singer was wearing a black hoodie with the label 'Blurred Lines' on the front and 'Fashion Police' on the back.

Scroll down for video

Shoplifting: Miley Cyrus was caught shoplifting from Abercrombie and Fitch on Hollywood Boulevard today (pictured)

The singer was wearing a black hoodie with the label 'Blurred Lines' on the front and 'Fashion Police' on the back

The singer was also wearing a pair of black-rimmed glasses, a black jacket, black jeans and black sandals.

She was carrying a pair of black and white striped gloves and a small black bag.

### slide credit: OpenAl

### Open Questions

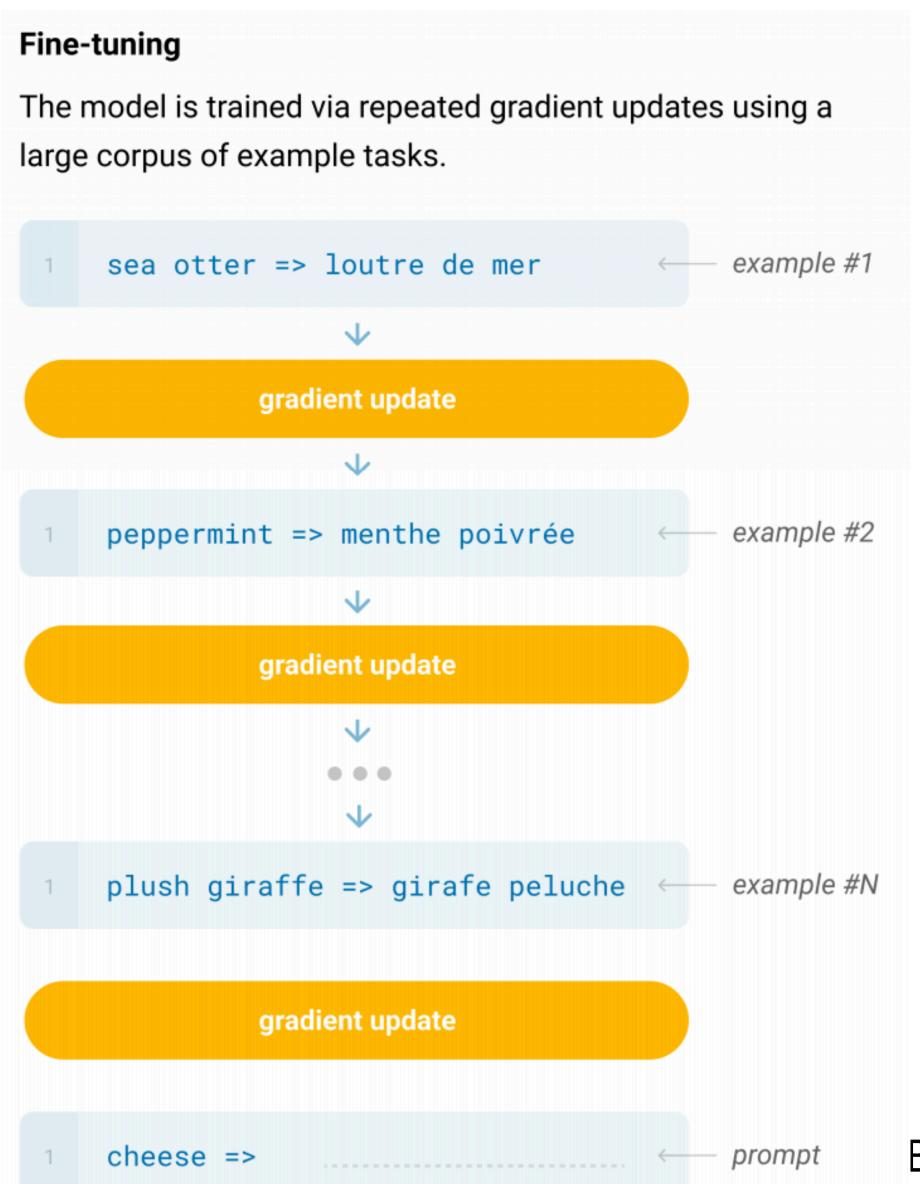
- 1) How novel is the stuff being generated? (Is it just doing nearest neighbors on a large corpus?)
- 2) How do we understand and distill what is learned in this model?
- 3) How do we harness these priors for conditional generation tasks (summarization, generate a report of a basketball game, etc.)
- 4) Is this technology dangerous?

GPT-2 but even larger: 1.5B -> 175B parameter models

Model Name	$n_{ m params}$	$n_{ m layers}$	$d_{ m model}$	$n_{ m heads}$	$d_{ m head}$	Batch Size	Learning Rate
GPT-3 Small	125M	12	768	12	64	0.5M	$6.0 \times 10^{-4}$
GPT-3 Medium	350M	24	1024	16	64	0.5M	$3.0  imes 10^{-4}$
GPT-3 Large	760M	24	1536	16	96	0.5M	$2.5  imes 10^{-4}$
GPT-3 XL	1.3B	24	2048	24	128	1 <b>M</b>	$2.0  imes 10^{-4}$
GPT-3 2.7B	2.7B	32	2560	32	80	1 <b>M</b>	$1.6 \times 10^{-4}$
GPT-3 6.7B	6.7B	32	4096	32	128	2M	$1.2 \times 10^{-4}$
GPT-3 13B	13.0B	40	5140	40	128	2M	$1.0 \times 10^{-4}$
GPT-3 175B or "GPT-3"	175.0B	96	12288	96	128	3.2M	$0.6 \times 10^{-4}$

- Trained on 570GB of Common Crawl
- 175B parameter model's parameters alone take >400GB to store (4 bytes) per param). Trained in parallel on a "high bandwidth cluster provided by Microsoft"

This is the "normal way" of doing learning in models like GPT-2



## GPT-3: Few-shot Learning

#### Few-shot

In addition to the task description, the model sees a few examples of the task. No gradient updates are performed.

```
Translate English to French: 

sea otter => loutre de mer 

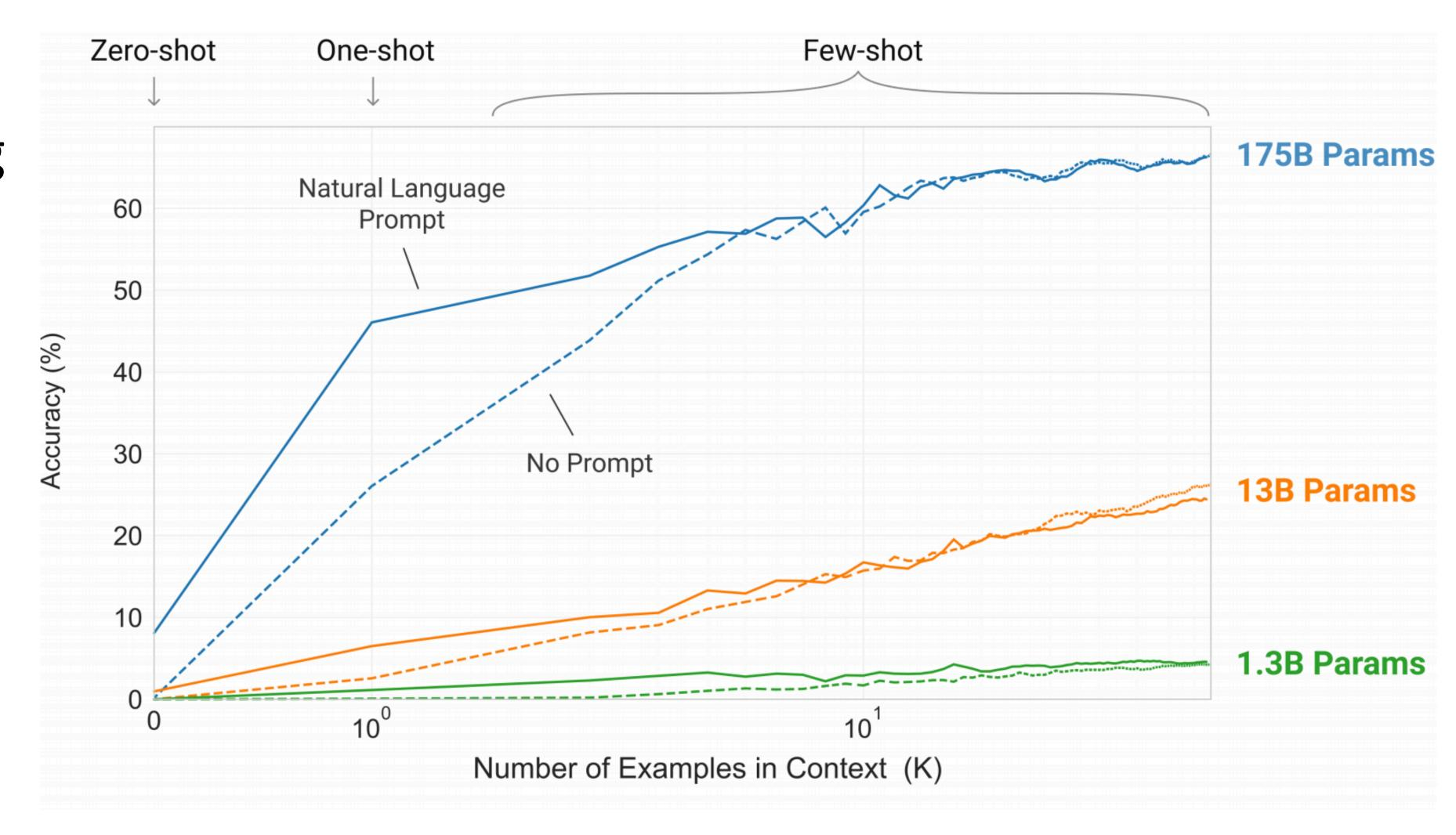
peppermint => menthe poivrée

plush girafe => girafe peluche

cheese => 

prompt
```

Key observation: few-shot learning only works with the very largest models!



	SuperGLUI Average	E BoolQ Accuracy	CB y Accurac	CB y F1	COPA Accuracy	RTE Accuracy
Fine-tuned SOTA	89.0	91.0	96.9	93.9	94.8	92.5
Fine-tuned BERT-Large	69.0	77.4	83.6	75.7	70.6	71.7
GPT-3 Few-Shot	71.8	76.4	75.6	52.0	92.0	69.0
	WiC Accuracy	WSC Accuracy	MultiRC Accuracy	MultiRC F1a	ReCoRD Accuracy	ReCoRD F1
Fine-tuned SOTA Fine-tuned BERT-Large GPT-3 Few-Shot	<b>76.1</b> 69.6 49.4	<b>93.8</b> 64.6 80.1	<b>62.3</b> 24.1 30.5	<b>88.2</b> 70.0 75.4	<b>92.5</b> 71.3 90.2	<b>93.3</b> 72.0 91.1

- Sometimes very impressive, (MultiRC, ReCoRD), sometimes very bad
- Results on other datasets are equally mixed but still strong for a few-shot model!
  Results on other datasets are equally mixed but still strong for a few-shot model!

## Prompt Engineering

Yelp For the Yelp Reviews Full Star dataset (Zhang et al., 2015), the task is to estimate the rating that a customer gave to a restaurant on a 1-to 5-star scale based on their review's text. We define the following patterns for an input text a:

$$P_1(a) = \text{It was } ----! \mid a$$

$$P_3(a) = a$$
. All in all, it was \_\_\_\_.

$$P_4(a) = a \parallel \text{In summary, the restaurant is } \dots$$

We define a single verbalizer v for all patterns as

$$v(1) = \text{terrible}$$
  $v(2) = \text{bad}$   $v(3) = \text{okay}$   $v(4) = \text{good}$   $v(5) = \text{great}$ 

"verbalizer" of labels patterns

Fine-tune LMs on initial small dataset (note: uses smaller LMs than GPT-3)

#### Repeat:

Use these models to "vote" on labels for unlabeled data

Retrain each prompt model on this dataset

### Takeaways

- BERT-based systems are state-of-the-art for nearly every major text analysis task
- Transformers + lots of data + self-supervision seems to do very well

 Lots of work studying and analyzing these, but few "deep" conclusions have emerged

# Language Presentation

### Reading

 Devlin et al. BERT: Pre-training of Deep Bidirectional Transformers for Language Understanding. 2019